



TONIGHT'S AGENDA

- Final notes to keep in mind
- Behavior expectations & routines
- Learning contract/missing class
- Packing List
- Flight Information
- Hotel Information
- Itinerary
- Packing liquids and carry on
- Ef Tour and communication app
- Chaperone groups









THERE IS NO **CHOICE BUT TO BE ON TIME**







THE BUDDY



LIGHTS OUT















IN ROOM ILLEGAL ACTIVITY







PHONE USAGE

We're all in this together



You have a lot of control over how well this trip goes - please, be kind to everyone. Be considerate of your roommates, take your meds, eat breakfast and lunch, drink water, listen to the chaperones. Understand that people live differently than you, check on on your friends to see how they are doing. Chat with your chaperone, keep them updated. We are set up to have a great great time! You're going to New York City!!! Leave all your worries behind you and enjoy the next few days of adventure 🤤



C

PACKING





1. Each student is allowed one checked bag at no additional cost ON OUR RETURN TRIP. The trip to NYC will be carry on only (please, see later in the booklet)



- 2. Please, see attached packing list for suggestions
- 3. Food allowance: Please, check the attached sheet to ensure what you are crossing the border with is in accord to the allowances.
- 4. Suitcase: you must carry your own! It is nobody's responsibility but your own to deal with your suitcase. There may be times that you are carrying it up stairs keep this in mind.
- 5. Small bag for daily use: When we leave in the morning, we will not be returning to the hotel until late plan ahead!
- 6. Bring a water bottle this will help you greatly throughout the day!

CLOTHING / WHAT TO WEAR

Departure Day: Our plane ride is about 2h30. We will leave and start sightseeing as soon as we get there. Dress for a big day of sightseeing that ends at the Empire State Building that day. DON'T FORGET YOUR BAND HOODIE!

Rain: We go rain for shine. If it is pouring rain, we are still walking around even in the pouring rain. Please, bring a rain jacket/umbrella/pouch/bag to cover your backpack. *Check the weather before we go.

+Shoes: Wear comfortable shoes each day. We are walking and walking. Please, bring shoes that you are able to do this in, and fill your pockets with band-aids incase of blisters. Flats and flip flops will NOT be accommodating after 16 hours on your feet on concrete - pack accordingly.

"Dress" clothes for Hamilton & The Outsiders (no athletic wear, ripped jeans, hats, etc.) These should be packaged in a daybag on Tuesday and Wednesday.

Spring Coat/heavy sweater – think evenings (it averages 16C, with a low of 7C in April. We will be outside walking, rain or shine!)







CHAPERONES



Your point of contact at the beginning and end of each day.

Let them know what's going on.

They are not there to carry your things, including medications:)

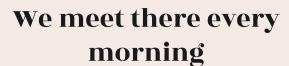


BREAKFAST









Your chaperone will give you a time to be downstairs and ready to go for the day.



Take care of yourself - eat and drink

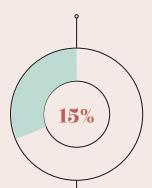




Moving around New York City.

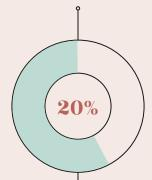


Coach Bus



Sometimes we will be moving in a bus on our own. Always wait for a chaperone to tell you to get on (for head count)

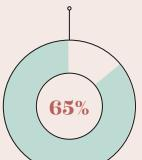
Subway



This will be a fun, frantic learning adventure! Stay close to your chaperone during these adventures.



Walking



Stay on one side of the sidewalk. Watch you are not blocking people. Make sure your bag is locked. Always keep an eye on where your chaperone is.



Contacting Home / Phone usage











Remind text

We will use that to send a group text if there were any changes to our flights. Primarily used on tour for parent/guardian contact.

What's App
Our primary method of

contacting you while on tour.

Find my Friends

With parents permission







Check your phone plan for data usage before you go.





0





What to expect on April 23rd





Arrive before 7:15am


Ideally, we would like to take a photo at 7:15am and get right in the security line after checkin. Ms Penwell will be there at 6:30am



Check your liquids



Check in with your chaperone



Have your passport!



Go through security in chaperone groups



Seats on the plane



Packing List / Day 1



We will be dropping our suitcases and using our daybags right away when we arrive in New York. You may keep a smaller bag/crossbody in your bag to use throughout the day if you'd like to leave both your bags behind. Please, ensure that both bags have ID tags. All students need to have a small daypack to carry around the city with them each day.

- Passport
- Money & Banking cards & ID
- Phone cards, chaperone information
- Airline boarding pass (given to you at the airport on April 23rd)
- Medication in its original containers
- Reusable water bottle (empty you cannot go through security with anything in it)
- Umbrella/rain jacket incase of rain (check the weather that day before you leave the house)
- Large ziploc bag to protect items in case we are walking in the rain for hours
- Snacks (no peanuts [allergies in group], or fresh fruit/veggies/cheese.yogurt please!)

Miscellaneous

- Cell phone (make sure Ms. Penwell has the number)
- Sunglasses
- Hat
- Bandaids (especially for blisters! Blister bandaids are a lifesaver!)
- Extra pair of socks if it's wet outside



What to bring each day

CHECKLIST FOR EACH DAY - What to bring when you leave the hotel each day

** By all means, this list is not absolute. Remember everything is YOUR responsibility.

Each day, we will leave early in the morning and not return until late. To make the day run smoothly, students should be prepared with a SMALL bag that includes the following:

- 100% ESSENTIAL → Water bottle
- Poncho, jacket and/or umbrella so you can keep going in the rain!
- Band-aids, Kleenex
- Phone and portable charger
- Emergency contact card
- Wallet
- Hand sanitizer
- Snacks
- Ziploc to protect electronics incase it starts to rain
- change of clothes on the days we are going to *Hamilton* and The *Outsiders*

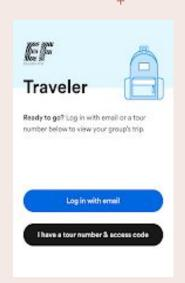




APPS to download (students)



What's App



EF Traveller

Tour number is: 2610838ZN

Access code is: 951729








CHAPERONE GROUPS

Students			
Room #	Name	Room #	Name
	Logan Pettipas		Lucas Conrad
	Jagger Arnold		Cameron Griffith *
	Lochlain Reid *	1	Tylan Murrant
HAUGHN		MURRANT	Carter Ritcey
	Avery Andersen		Angela Hamilton
	Kayla Sloggett		Amber Daniels *
	Karly Monk *		
MURRAY		D'ENTREMONT	
	Lillian Mosher		Joe Cullen *
	Courtney MacKinnon*		Josh Bellefontaine
	Cassie Smith		Carter Dacey
MURRANT		MURRAY	
	Felicity Paulin *		Brody Oakes
	Abbie Bain	1	Eric Thurber
	Rosa Locke		Matthew Mosher*
YENTREMONT	Г	HAUGHN	Bailey Karsten
	Adrien Carter		Brooke Newcombe
	Olivia McCarthy*		Katie Fraser*
			Samantha Sinclair
PENWELL		PENWELL	







TO DO BEFORE YOU LEAVE

- Sign and hand in behavior contract
 - pick up your passport













THANKS!

Does anyone have any questions?

addyouremail@freepik.com +91 620 421 838 yourcompany.com











CREDITS: This presentation template was created by **Slidesgo**, including icons by **Flaticon**, and infographics & images by **Freepik**

Please keep this slide as attribution

